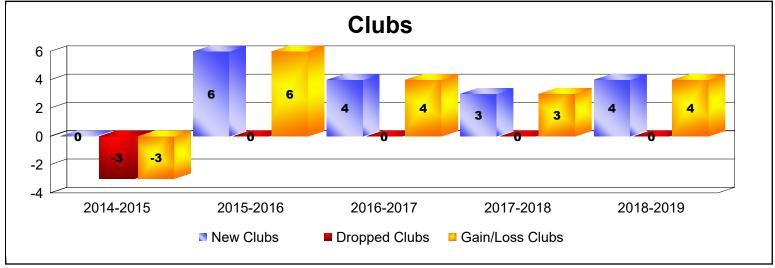
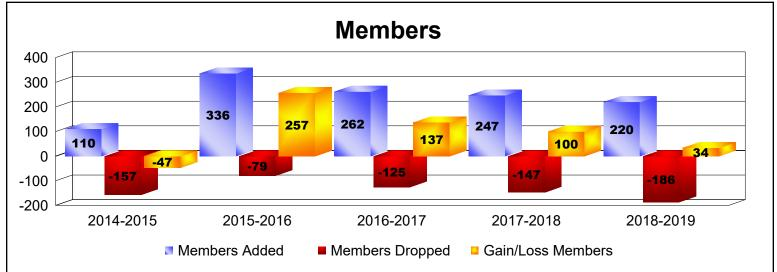
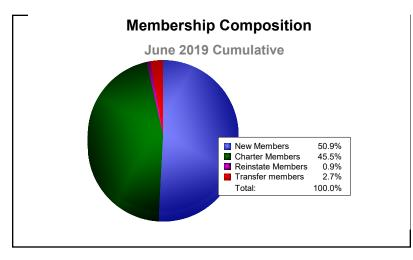
District D 3

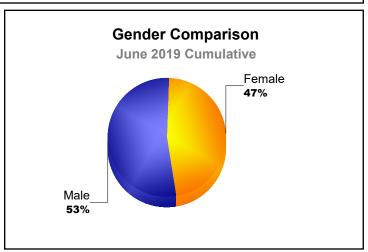
As of June 2019 Cumulative

Year	New Clubs	Dropped Clubs	Gain/ Loss Clubs	New Members	Charter Members	Reinstate Members	Transfer Members	Total Member Added	Total Members Dropped	Gain/ Loss Members
2014-2015	0	-3	-3	69	16	23	2	110	-157	-47
2015-2016	6	0	6	162	171	3	0	336	-79	257
2016-2017	4	0	4	158	96	5	3	262	-125	137
2017-2018	3	0	3	176	68	3	0	247	-147	100
2018-2019	4	0	4	112	100	2	6	220	-186	34
Average	3	-1	3	135	90	7	2	235	-139	96









MBR0065 Page 1 of 1 10/23/2019 1:29:24PM